

# Dell Laser Printer 1720dn (Page 1)

## PAPER MENU

Paper Source = Tray 1  
**PAPER SIZE**  
Tray 1 Size = Letter  
Manual Pap Size = Letter  
Manual Env Size = 10 Envelope

### PAPER TYPE

Tray 1 Type = Plain Paper  
Manual Pap Type = Plain Paper  
Manual Env Type = Envelope

### CUSTOM TYPES

Custom Type 1 = Paper  
Custom Type 2 = Paper  
Custom Type 3 = Paper  
Custom Type 4 = Paper  
Custom Type 5 = Paper  
Custom Type 6 = Envelope

### UNIVERSAL SETUP

Units of Measure = Inches  
Portrait Width = 8.50  
Portrait Height = 14.00  
Feed Direction = Short Edge

### PAPER TEXTURE

Plain Texture = Normal  
Card Stock Text = Normal  
Trnsprncy Text = Normal  
Labels Texture = Normal  
Bond Texture = Rough  
Envelope Texture = Normal  
Ltrhead Texture = Normal  
Preprint Texture = Normal  
Colored Texture = Normal  
Light Texture = Normal  
Heavy Texture = Normal  
Rough Texture = Rough  
Custom 1 Texture = Normal  
Custom 2 Texture = Normal  
Custom 3 Texture = Normal  
Custom 4 Texture = Normal  
Custom 5 Texture = Normal  
Custom 6 Texture = Rough

### PAPER WEIGHT

Plain Weight = Normal  
CardStock Weight = Normal  
Trnsprncy Weight = Normal  
Labels Weight = Normal  
Bond Weight = Normal  
Envelope Weight = Normal  
Ltrhead Weight = Normal  
Preprint Weight = Normal  
Colored Weight = Normal  
Light Weight = Light  
Heavy Weight = Heavy  
Rough Weight = Heavy  
Custom 1 weight = Normal  
Custom 2 Weight = Normal  
Custom 3 Weight = Normal  
Custom 4 Weight = Normal  
Custom 5 Weight = Normal  
Custom 6 Weight = Heavy

### PAPER LOADING

Bond Loading = Off  
Ltrhead Loading = Off  
Preprint Loading = Off  
Colored Loading = Off  
Light Loading = Off  
Heavy Loading = Off  
Custom 1 Loading = Off  
Custom 2 Loading = Off  
Custom 3 Loading = Off  
Custom 4 Loading = Off  
Custom 5 Loading = Off  
Custom 6 Loading = Off

## FINISHING MENU

Duplex = Off  
Duplex Bind = Long Edge  
Copies = 1  
Blank Pages = Do Not Print  
Collation = Off  
Separator Sheets = None  
Separator Source = Tray 1  
Multipage Print = Off  
Multipage Order = Horizontal  
Multipage View = Auto  
Multipage Border = None

## QUALITY MENU

Print Resolution = 600 dpi  
Toner Darkness = 8  
Small Font Enh. = Off

## SETUP MENU

Printer Language = PCL Emulation  
Power Saver = 30  
Resource Save = Off  
Print Timeout = 90  
Wait Timeout = 40  
Auto Continue = Disabled  
Jam Recovery = Auto  
Page Protect = Off  
Print Area = Normal  
Display Language = English

## PCL EMUL MENU

Font Source = Resident  
Font Name = R0 Courier  
Pitch = 10.00  
Symbol Set = 10U PC-8  
Orientation = Portrait  
Lines per Page = 60  
A4 Width = 198 mm

### TRAY RENUMBER

Assign Tray 1 = Off  
Assign Man Paper = Off  
Assign Man Env = Off

### VIEW FACTORY DEF

MPF Default = 8  
T1 Default = 1  
T2 Default = 4  
T3 Default = 5  
T4 Default = 20  
T5 Default = 21  
Env Default = 6  
MPap Default = 2  
MEnv Default = 3

Auto CR after LF = Off  
Auto LF after CR = Off

## POSTSCRIPT MENU

Print PS Error = Off

## PARALLEL MENU

### STD PARALLEL

PCL SmartSwitch = On  
PS SmartSwitch = On  
NPA Mode = Auto  
Parallel Buffer = Auto  
Advanced Status = On  
Protocol = Fastbytes  
Honor Init = Off  
Parallel Mode 2 = On  
MAC Binary PS = Auto

# Dell Laser Printer 1720dn (Page 2)

## NETWORK MENU

### STANDARD NETWORK

PCL SmartSwitch	= On
PS SmartSwitch	= On
NPA Mode	= Auto
Network Buffer	= Auto
MAC Binary PS	= Auto

### STD NET SETUP

## USB MENU

### STANDARD USB

PCL SmartSwitch	= On
PS SmartSwitch	= On
NPA Mode	= Auto
USB Buffer	= Auto
MAC Binary PS	= Auto

---

## Other Settings

Res. Reduction	= On
PCL Type 1 Fonts	= On
Feed Timeout	= 60
Job Timeout	= Disabled



## Device Information

Dell Service Tag	GP3VTB1
Page Count	38356
Installed Memory	32 MB
Serial Number	6215C0W
Ethernet 10/100	

### Printer Revision Levels

Loader	LE.PM.P117-0
Kernel	EC.KA.K127b-0
Base	LE.PM.P117-0
Network	NM.NA.N094a-p1-0
Network Driver	LE.PM.P117-0
Engine	LE.PZ.E104-0
Font	R.31M01-U4.0

## Cartridge Information


Toner Level	0%  100%
Photoconductor	0%  100%
Serial Number	C1EE12DDAA
Capacity	9K
Type	Normal

## Installed Features

Duplex

# Ethernet 10/100

## Standard Network Card

Card Status:	Not Connected
Speed, Duplex:	Unknown (Auto)
Current Date and Time:	1969-12-31 21:42
End-of-Job Timeout:	90
UAA:	000400711D10
LAA:	 000000000000
Firmware Version:	NM.NA.N094a-p1
Compi:	17-Nov-06 14:07, mls-bld
Password:	Not Set

## Integrated Network Option Settings

Printer Type:	Dell Laser Printer 1720dn
---------------	---------------------------

## TCP/IP

Active:	Yes
Enable DHCP:	No
Enable AutoIP:	No
Address Source:	Manual
Address:	192.168.102.8
Netmask:	255.255.255.0
Gateway:	0.0.0.0
Fully Qualified Domain Name:	ET000400711D10.
WINS Status:	Unregistered
WINS Server:	0.0.0.0
Zero Configuration Name:	Dell Laser Printer 1720dn (3)

# ***Device Statistics*** (Page 1)

## **Job Information**

### **Printed by Emulation**

PCL5 Emulation	32156
PCL6 Emulation	78
Total	32234

### **Media Side Count**

Picked Sides	38356
--------------	-------

### **Mono Sides Printed**

A4-Plain Paper	26312
Letter-Plain Paper	11401
Legal-Plain Paper	390
Folio-Plain Paper	11
Statement-Plain Paper	1
Universal-Plain Paper	4
10 Envelope-Envelope	119
Total	38238

## **Printer**

Serial Number	621600W
Model Name	Dell Laser Printer 17...